

Streamblocks category Slider blocks

Slider carousel with title

Slider carousel

Some text can be inserted here: Lorem ipsum dolor sit amet, consectetur adipiscing elit, sed do eiusmod tempor incididunt ut labore et dolore magna aliqua. Ut enim ad minim veniam, quis nostrud exercitation ullamco laboris nisi ut aliquip ex ea commodo consequat. Duis aute irure dolor in reprehenderit in voluptate velit esse cillum dolore eu fugiat nulla pariatur. Excepteur sint occaecat cupidatat non proident, sunt in culpa qui officia deserunt mollit anim id est laborum.







Slider carousel with title - screenshots

Here a text section with a title can be defined next to a selction of images in a slide carousel. Each image can be clickable to display full size.

Setup

Title - The title of the 'Slider carousel with title

Section - Bookmark on page for short cut in side menu

Text - Text can be inserted here or alternatively a block can be inserted

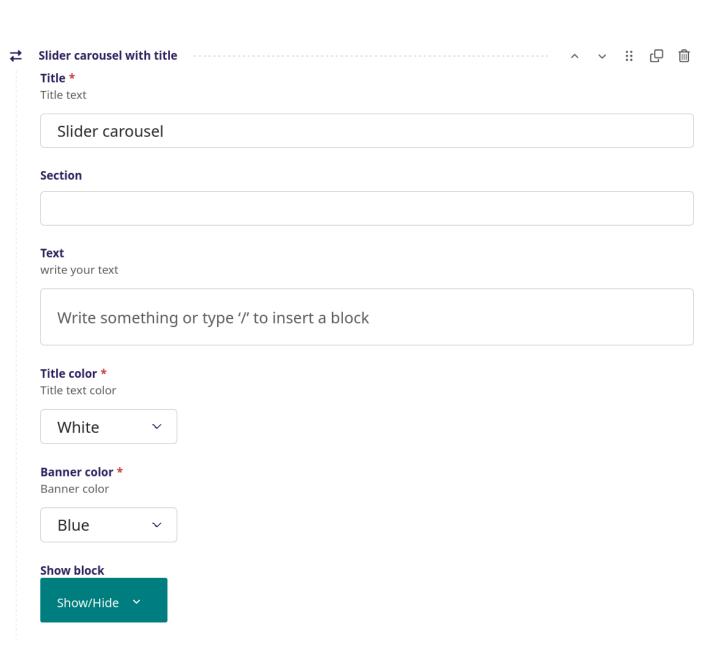
Title color - Color for the title, in this example white

Banner color - Color for the banner, in this example blue Show block - When to show the title (see more info here

Item list - Here the slider carousel(s) are inserted, in this example three slider carousels are added after one another Image - Upload an image as banner background

Button link properties - Here a text link can be added, either to an internal page or to an external linkURL, in this example there is no button link

Same procedure with the following two slider carousels



H2

 \oplus

H2

 \oplus

H2

Slider carousel image







Sea Garden

A series of images in a slider carousel each with a title in the center of image that can be dragged forward or backward to the side by a mouse click or through navigation arrows.

Setup

Title - Title of the slider carousel, is not visible on the page

Background theme - Choose between a dark or light background

Description area dark - Can be used if a background image is light or have many colors

Show block - When to show the title (see more info here)

Item list - Here the slider carousel images are inserted, in this example three images are used Title - The title will be shown in the center of image Image - Upload an image

Choose color for the title text - Choose between 9 text colors

Same procedure with the following two images

Title * Not shown on HTML page Slider carousel image Background theme * Dark Description area dark If image for background has light or multiple colors, this option might help.	
Slider carousel image Background theme * Dark ~ Description area dark	
Background theme * Dark ~ Description area dark	
Dark ~ Description area dark	
Description area dark	
·	
if image for background has light or multiple colors, this option might help.	
Show block	
Show/Hide ×	

Slider card

Peacocks

Picture from a zoo

Voleyball game

On a beach

Slider card - screenshot

A series of smaller images in a slider card carousel each with a title and text in the center of image that can be dragged forward or backward to the side by a mouse click. A text link can be added, either to an internal page or to an external linkURL.

Setup

Title - Title of the slider card, is not visible on the page

Background theme - Choose between a dark or light background

Item list - Here the slider card images are inserted, in this example two images are used

Title - The title will be shown in the center of image

Text - The text below the title

Button - Here a text link can be added, either to an internal page or to an external linkURL, in this example there is no button link

Image - Upload an image

Choose color for your title text - Choose between 9 text colors

Choose color for your text - Choose between 9 text colors

Choose color for your button link text - Choose between 9 text colors

Same procedure with the next card and image

